

AESTHETIC 10" CYLINDER WITH VARIOUS COLOR TRIM OPTIONS

Housing

Diameter: Ø9.4" | Height: 18.6" | Weight: 25 lbs

Housing: High Pressure Die-Cast Aluminum, Tempered Glass

Reflector: Flow Forming Aluminum

Power Input

45W, 80W, 100W | 120-277V

Lumen Output

5,140 lm (45W), 8,960 lm (80W), 10,640 lm (100W)

Dimmina

Standard 0-10V: Dims to 10% Superior 0-10V: Dims to 1% DMX: High resolution dims to 0.1%

TRC: Linear line-voltage phase control, dims to 1%

DALI: dims to 10%

Color Quality CRI 85, CRI 93

Rated Life

> 100,000 Hours (L70)

Finish		Trim Fin	ish			
Black	White	White	Sliver	Gold	Copper	Black

Color Temperature









Optics







Mounting









Stem Adjustable Cable Mount

Warrantv 5 Year limited warranty

Listing







High Lumen Package & Personalization Options

An aesthetic 10-inch aperture cylinder with a sleek exterior and a low-profile design. Perfect fit for installations at 15 to 30 ft. mounting heights. With its five color trim options, you can effortlessly match the luminaire to your project and surroundings.

The Zeta 10 offers advanced glare control and delivers an impressive 10,640 lumens, making it a preferred choice for high-profile projects.











SPECIFICATION SHEET / STANDARD



ZETA 10 AESTHETIC 10" CYLINDER WITH VARIOUS COLOR TRIM OPTIONS



SPECIFIC	CATION			
PROJECT N	AME		DATE	
CATALOG #			QUANTITY	
The product co	nfigurator function on	this page works only with the latest vers	ion of Chrome or Adobe Acrobat Reade	r.
ZS10	MODEL	ZETA 10		
	WATTAGE	45 45W	80 80W	100 ¹ 100W
	CCT/CRI	278 2700K/CRI 85 309 3000K/CRI 93 408 4000K/CRI 85	279 2700K/CRI 93 358 3500K/CRI 85	308 3000K/CRI 85 359 3500K/CRI 93
UNV	VOLTAGE	UNV 120-277V		
	7	STV Standard 0-10V dims to 10%	SPV Superior 0-10V dims to 1%	DMX DMX dims to 0.1% (XLR Sockets)
DIMMING		DMXR DMX dims to 0.1% (RJ45 Sockets)	TRC ² Linear line-voltage phase control, dims to 1%	DALI DALI dims to 10%
	BEAM ANGLE	30 30°	45 45°	55 55°
	FINISH	BLK Black	WHT White	
	TRIM FINISH	Copper Color TrimWhite Color Trim	2 Gold Color Trim5 Black Color Trim	3 Silver Color Trim
	MOUNTING	ST2 Stem 2ft SAD10 Sloped Adjustable Cable 10ft	ST4 Stem 4ft WLM³ Wall Mount	AD10 Adjustable Cable 10ft
	ACCESSORIES	SPD ⁴ Surge Protector FCS Field Cut Stem Adapter Kit	EMP Remote Emergency Pack	CT ⁵ Conduit Mount

C CLEAR FORM

¹Option is not compatible with TRC

² Option is only compatible with 120V

³ Specifying wall mount with DMX does not feature XLR or RJ45 sockets; connections are hard-wired using three DMX wires.

⁴ Surge protector for up to 10KV. Applicable for unstable mains or facilities using high power machineries

⁵ CT only compatible with ST and AD mounting types



ZETA 10 AESTHETIC 10" CYLINDER WITH VARIOUS COLOR TRIM OPTIONS



TECHNICAL DETAILS

Electrical

- · 5,140 lm (45W), 8,960 lm (80W), 10,640 lm (100W)
- · Power Input: 120-277V
- · Operating Temperature: -13°F~112°F
- · Surge Protection: Built-in is 4KV
- · Emergency Pack with Mounting Plate: Philips Bodine BSL20B2UEK55C1I1
- · Power Factor Greater than 0.9

LED Features

- · Color Temperature: 2700K, 3000K, 3500K, 4000K
- · CRI 85. CRI 93
- · Long lasting LED luminaire tested under TM21 lumen maintenance L70 @ 100,000 Hrs
- · Lumen Maintenance > 0.90 at 60,000 hours

Optics

- · Flow Forming Aluminum Reflector
- · Beam Angle: 30°, 45°, 55°

Advanced Dimming

- Proprietary VX Driver™ is incorporated to all dimming options for video flicker-free lighting
- · Standard 0-10V: Dims to 10%
- · Superior 0-10V: Dims to 1%
- $\cdot\,$ DMX : High resolution dims to 0.1% (Supports ANSI E1.20 RDM protocol)
- \cdot TRC : Linear line-voltage phase control, dims to 1% (120V only)
- · DALI: dims to 10%

Housing

· Diameter : Ø9.4" · Height: 18.6" · Weight: 25 lbs

· Material: High Pressure Die-Cast Aluminum, Tempered Glass

Mounting

- · Stem Mount 2ft or 4ft (Swivel Canopy Included)
- · Adjustable Cable 10ft
- · Sloped Adjustable Cable 10ft
- · Wall Mount

Warranty

· 5-year limited warranty

Listing

- · ETL Damp Location Listed
- · CE
- · FCC

PERFORMANCE SUMMARY*

Delivered Lumens					
CCT/WATTAGE	2700K	3000K	3500K	4000K	
45W	4,730lm	4,880lm	5,010lm 5,140lm		
80W	8,245lm	8,515lm	8,740lm 8,960lm		
100W	9,790lm	10,110lm	10,375lm	10,640lm	

Current Consumption				
WATTAGE / VOLT	120V	277V		
45W	0.41A	0.18A		
80W	0.73A	0.32A		
100W	0.83A	0.36A		

^{*}For specifications requiring a CRI of 93, apply a 0.75 multiplier to the lumen output values listed

Emergency Pack Lumen Output Table					
ССТ	2700K	3000K	4000K		
LUMEN	1,640lm	1,760lm	1,890lm		

^{*}Beam Angle: 45° * Tolerance ±8%

SPECIFICATION SHEET / STANDARD

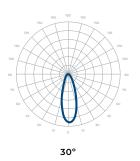


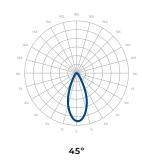
ZETA 10 AESTHETIC 10" CYLINDER WITH VARIOUS COLOR TRIM OPTIONS

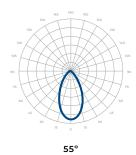


PHOTOMETRICS

Below is a typical photometric representation of the Zeta 10 fixture. Please download IES files to ensure exact photometric value.





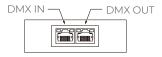


DMX REQUIREMENTS

The Zeta 10 fixture with DMX is a single channel dmx unit. When placing an order, please indicate DMX address. (The DMX address will be listed on the back of the fixture). Do not connect more than 32 fixtures per DMX daisy chain.

The fixture can be connected with RJ45 or XLR sockets. DMX cables are not included; please refer to compatible DMX cabling list for more information. The final fixture on each daisy chain should be terminated by the use of a DMX terminator purchased from a 3rd party or from Meteor.

CONNECTION	RJ45 (CAT5e)	5-PIN XLR
Common	WHITE/BROWN(PIN7) & BROWN (PIN 8)	PIN 1
Signal -	ORANGE (PIN 2)	PIN 2
Signal +	WHITE/ORANGE (PIN 1)	PIN 3
Spare	-	PIN 4
Spare	-	PIN 5



RJ45 Sockets





XLR Sockets

COMPATIBLE DMX CABLING LIST

DMX uses a cable consisting of two twisted pairs plus a shield to carry data. The cable must be specifically impedance matched for the digital DMX signal, meaning that microphone cable or other non-rated cable must not be used to carry DMX. Network cable (Cat5, 5e or 6 cable) may be used to carry DMX in an installation; however special consideration must be given to shielding and termination. Under no circumstances should solid core cable like Cat5 be terminated into a screw down connector.

Meteor recommends the use of Belden 9729 or Belden 9841 for DMX installation. Belden 9729/9841 is a two pair cable, which allows for a spare pair for 'out and back' type terminations if needed.

ZETA 10 AESTHETIC 10" CYLINDER WITH VARIOUS COLOR TRIM OPTIONS




COMPATIBLE TRIAC DIMMER LIST

LUTRON PART NO.						
RRD-6NA-	RRT-G5NEW-	RRT-GH	HQRD-10ND-	HQRT-GH	HQRD-HN	PD-10NXD-
RRD-6ND	RRT-G25LW-	HQRD-6NA-	MRF2-6ND-120-	HQRT-G25LW-	GT-250M-	PD-5NE-
RRD-10ND-	RRD-HN	HQRD-6ND-	MRF2S-6ND-120-	HQRT-G5NEW-	GTJ-250M-	

TRIM FINISH









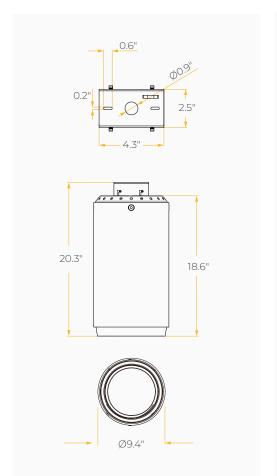


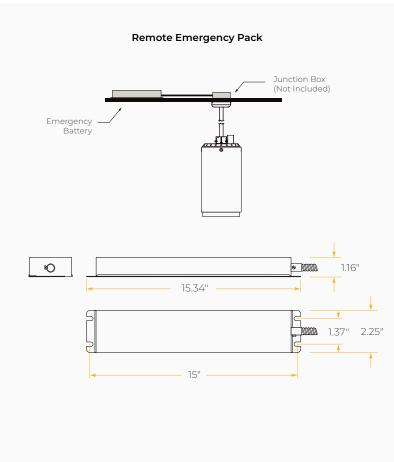


ZETA 10 AESTHETIC 10" CYLINDER WITH VARIOUS COLOR TRIM OPTIONS

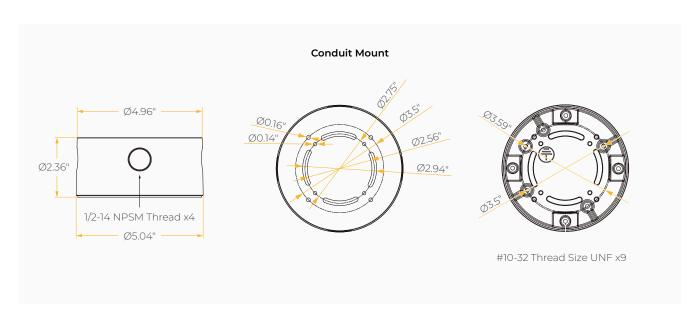


DIMENSIONS





DIMENSIONS



SPECIFICATION SHEET / STANDARD



ZETA 10 AESTHETIC 10" CYLINDER WITH VARIOUS COLOR TRIM OPTIONS



MOUNTING OPTIONS

*Junction box not included

