VELA 6

HIGH PERFORMING CYLINDER WITH SHROUD & DIFFUSER OPTIONS

Housing

Diameter : Ø6.4" | Height : 13.6" | Weight : 11.2 lbs

Material

Housing: High Pressure Die-Cast Aluminum Body, PC Shroud

Power Input

50W, 75W, 100W | 120-277V

Lumen Output

4,740 lm (50W), 7,110 lm (75W), 9,005 lm (100W)

Dimming

Standard 0-10V: Dims to 10% TRC: Line-voltage phase control, dims to 1% (120V only) DALI: Dims to 10%

Color Quality CRI 85			Rated L > 60,000	.ife D Hours (L7	70)
Finish			Color Te	emperatur	e
Black	White		3000K	3500K	4000K
80°					
Mountin	g				
Ī					
Stem Mount	Adjustable Cable	Surface Mount			

Warranty

5 Year limited warranty

Listing





All The Performance You Need In One Family

New high performing 6-inch aperture cylinder with lumen output of 4,470 $\rm Im$ – 9,005 $\rm Im.$

Available in Aluminum Shrouds, Polycarbonate Shrouds, Translucent Polycarbonate Diffuser or Clear Polycarbonate Diffuser options.

Suitable for general illumination in a wide variety of project applications.



METEOR

meteor-lighting.com

SPECIFICATION SHEET / INDOOR





SPECIFICATION

PROJECT NAME	DATE
CATALOG #	QUANTITY

VA6	MODEL	VELA 6		
	WATTAGE	50 50W	75 75W	100 100W
	CCT/CRI	308 3000K/CRI 85	358 3500K/CRI 85	408 4000K/CRI 85
UNV	VOLTAGE	UNV 120-277V		
	DIMMING	STV 0-10V dims to 10%	TRC ¹ Line-voltage phase control, dims to 1% (120V only)	DALI ² DALI dims to 10%
	TYPE	STD Standard Cylinder ALS22 Aluminum Shroud 22" PCS22 Polycarbonate Shroud 22"	ALS16 Aluminum Shroud 16" PCS16 Polycarbonate Shroud 16" TPD Translucent Polycarbonate Diffuser	ALS19 Aluminum Shroud 19" PCS19 Polycarbonate Shroud 19" CPD Clear Polycarbonate Diffuser
	FINISH ³	BLK Black	WHT White	
	MOUNTING	SUM Surface Mount AD10 Adjustable Cable 10ft	ST2 Stem 2ft SAD10 Sloped Adjustable Cable 10ft	ST4 Stem 4ft
	ACCESSORIES	NO No Accessories ADB ⁷ Aluminum Diffuser Band FCS Field Cut Stem Adapter Kit NXB ¹⁰ NX Radio Module Black	 SPD⁴ Surge Protector EMP Remote Emergency Pack AWB⁹ Lutron Athena Wireless Module Black NXW¹⁰ NX Radio Module White 	CON ^{5,6} Conical Lens CT [®] Conduit Mount AWW ⁹ Lutron Athena Wireless Module White

¹ Option is only compatible with 120V and 50W

² Option is only compatible with 75W

³ For image reference, see page 5. For special color requests, please contact your Meteor representative.

⁴ Surge protector for up to 10KV. Applicable for unstable mains or facilities using high-power machineries

⁵ CON can only be paired with ALS, PCS, FRS Types

⁶ Please factor in -15% change in lumen output with CON

⁷ Diffuser band comes in the same color as the luminaire and is only available with PCS16

⁸ CT only compatible with ST and AD mounting types

⁹ Option is only compatible with STV, SPV, DALI

¹⁰ Option is only compatible with STV, SPV

METE^OR

TECHNICAL DETAILS

Electrical

- 4,740 lm (50W), 7,110 lm (75W), 9,005 lm (100W)
- Power Input: Universal (120-277V)
- \cdot Operating Temperature: -13°F~112°F
- Surge Protection: Built-in is 4KV
- Remote Emergency Pack: Philips Bodine BSL20B2UEK55C1I1

LED Features

- · Color Temperature: 3000K, 3500K, 4000K
- CRI ≥ 85
- Long lasting LED luminaire tested under TM21 lumen maintenance L70 @ 60,000 Hrs

Optics

• Beam Angle: 80°

Advanced Dimming

- Proprietary VX Driver™ is incorporated to all dimming options for video flicker-free lighting
- $\cdot\,$ Standard 0-10V dims to 10%
- TRC : Line-voltage phase control, dims to 1% (120V only)
- DALI: Dims to 10%

Housing

- Diameter: Ø6.4"
- Material: High Pressure Die-Cast Aluminum, PC Shroud
- Height:
- Standard 13.6", Diffuser 23.1" Shroud 16" - 22.6" Shroud 19" - 23.9" Shroud 22" - 25.4"
- Weight:

Standard - 11.2 lbs, Diffuser - 12.6" lbs Aluminum Shroud 16" - 14.1 lbs Aluminum Shroud 19" - 17.2 lbs Aluminum Shroud 22" - 21.2 lbs Polycarbonate Shroud 16" - 13.2 lbs Polycarbonate Shroud 19" - 16.3 lbs Polycarbonate Shroud 22" - 18.3 lbs

Mounting

- Stem Mount 2ft or 4ft
- Surface Mount
- Adjustable Cable Mount 10ft
- Sloped Adjustable Cable Mount 10ft

Warranty

• 5-year limited warranty

Listing

- ETL Damp Location Listed
- \cdot FCC
- · CE

PERFORMANCE SUMMARY*

STD (Standard)				
CCT/WATTAGE	3000K	3500K	4000K	
50W	4,470lm	4,600lm	4,740lm	
75W	6,700lm	6,900lm	7,110lm	
100W	8,490lm	8,7351m	9,005lm	

* Tolerance ±8%

ALS (Aluminum Shroud)				
CCT/WATTAGE 3000K 3500K 4000K				
50W	4,965lm	5,110lm	5,270lm	
75W	7,450lm	7,6651m	7,900lm	
100W	9,4351m	9,710lm	10,010lm	

* Tolerance ±8%

PCS (Polycarbonate Shroud)				
CCT/WATTAGE	3000K	3500K	4000K	
50W	5,230lm	5,380lm	5,545lm	
75W	7,840lm	8,070lm	8,320lm	
100W	9,930lm	10,220lm	10,535lm	

* Tolerance ±8%

TPD (Translucent Polycarbonate Diffuser)				
CCT/WATTAGE	3000K	3500K	4000K	
50W	2,750lm	2,830lm	2,920lm	
75W	4,125lm	4,245lm	4,380lm	
100W	5,225lm	5,380lm	5,545lm	

* Tolerance ±8%

meteor-lighting.com 1860 S Carlos Ave, Ontario, California 91761 E: tech@meteor-lighting.com T: 213-255-2060

Meteor Lighting reserves the right to make changes to this product for design and development improvements at any time without prior notice, and such modification shall be effective immediately. @Meteor Illumination Technologies, Inc.



PERFORMANCE SUMMARY*

CPD (Clear Polycarbonate Diffuser)				
CCT/WATTAGE	3000K	3500K	4000K	
50W	3,550lm	3,6551m	3,765lm	
75W	5,325lm	5,480lm	5,650lm	
100W	6,745lm	6,940lm	7,1551m	

* Tolerance ±8%

Current Consumption				
WATTAGE / VOLT 120V 277V				
50W	0.46A	0.20A		
75W	0.68A	0.30A		
100W	0.92A	0.40A		

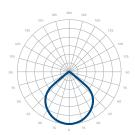
* Tolerance ±8%

EMP (Remote Emergency Pack) CCT 3000K 4000K Lumen 1,760lm 1,890lm

* Tolerance ±8%

PHOTOMETRICS

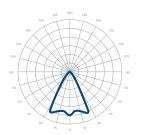
Below is a typical photometric representation of the Vela 6 fixture. Please download IES files to ensure exact photometric value.



STD (STANDARD)




TPD (TRANSLUCENT POLYCARBONATE DIFFUSER)



PCS (POLYCARBONATE SHROUD)



ALS (ALUMINUM SHROUD)



CPD (CLEAR POLYCARBONATE DIFFUSER)



COLOR FINISH





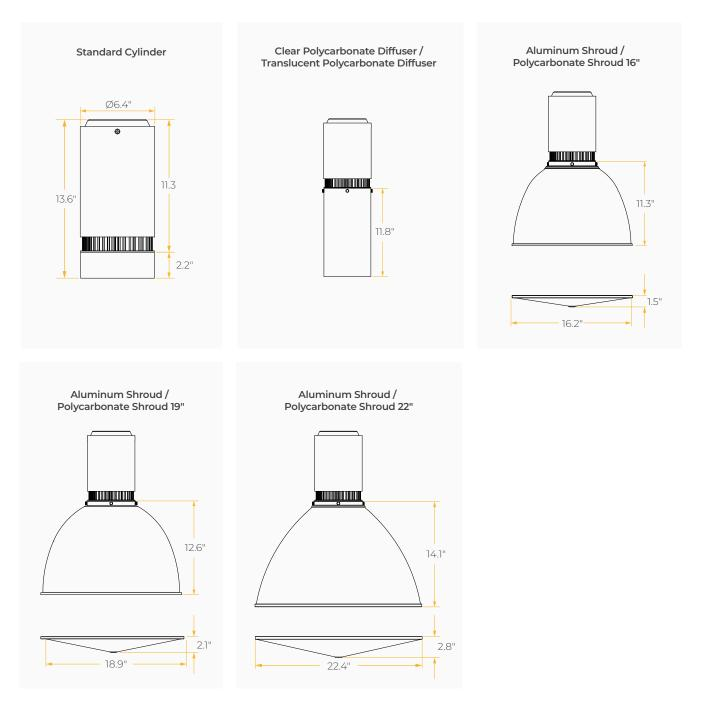
ACCESSORIES



meteor-lighting.com 1860 S Carlos Ave, Ontario, California 91761 E: tech@meteor-lighting.com T: 213-255-2060 Meteor Lighting reserves the right to make changes to this product for design and development improvements at any time without prior notice, and such modification shall be effective immediately. ©Meteor Illumination Technologies, Inc.

METEOR

DIMENSIONS

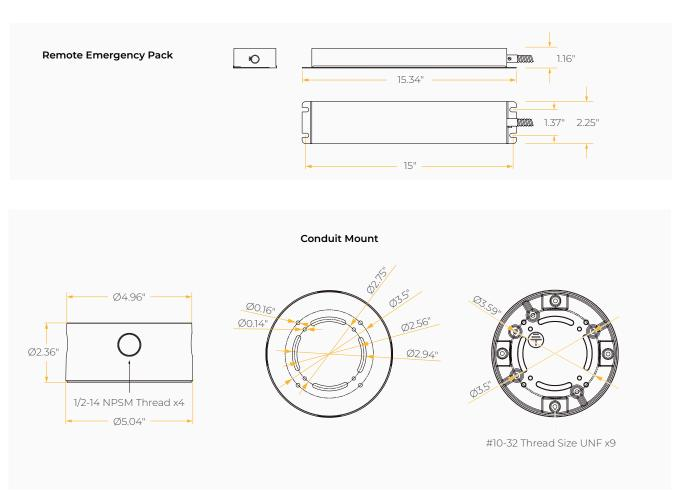


SPECIFICATION SHEET / INDOOR

VELA 6 HIGH PERFORMING CYLINDER WITH SHROUD & DIFFUSER OPTIONS



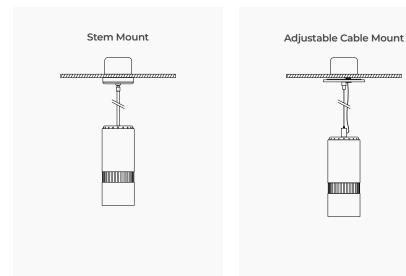
DIMENSIONS



7777

MOUNTING OPTIONS*

*Juntion Box not included



meteor-lighting.com 1860 S Carlos Ave, Ontario, California 91761 E: tech@meteor-lighting.com T: 213-255-2060 Meteor Lighting reserves the right to make changes to this product for design and development improvements at any time without prior notice, and such modification shall be effective immediately. ©Meteor Illumination Technologies, Inc.



MOUNTING OPTIONS*

*Juntion Box not included

