REVFLEX

REVOLUTIONARY ADJUSTABLE **DOWNLIGHTS**

Housing

Aperture: Ø3.7" | Height: 5" | Weight: 1.96 lbs Maximum Ceiling Thickness: 1" | Ceiling Cutout: 4"

Material

Housing: High Pressure Die-Cast Aluminum Optics: Aluminum Reflector

Power Input

15W, 20W, 40W | 120V, 277V

Lumen Output

1,040 lm (15W), 1,540 lm (20W), 3,080 lm (40W)

Dimming

Superior 0-10V: dims to 1%, dims to dark TRC: Line-voltage phase control: Dims to 1%

DMX: High resolution dims to 0.1% DALI: Logarithmic dims to 1%

Color Quality CRI 85, CRI 93		Rated Life > 100,000 Hours (L70)		
Bezel F	inish		Trim Fin	ish
Matte	Matte White	Matte	Matte	Matte White

Color Temperature









3000K







Adjustability





0°-359° Rotation

Warranty

5 Year limited warranty

Listing










Quiet . Adjustable. Color Changing.

The new REV Flex series is an extension of Meteor's revolutionary downlights with an adjustable factor. Coming in a range of 2", 4" and 6" apertures. The REV Flex series feature 359° rotation, 30° tilt, and a variety of architectural illumination options.

All REV Flex configurations are Title 24 listed, and compatible with our proprietary high efficacy Archi-Color™ color changing technology W+RGB. Also features built-in Flicker-Free video recording with our VX™ Driver.











SPECIFICATION SHEET / RETROFIT



REV FLEX 4 REVOLUTIONARY ADJUSTABLE DOWNLIGHTS



SPECIFIC	AIION			
PROJECT NA	AME		DATE	
CATALOG #			QUANTITY	
RF4R	MODEL	REV FLEX 4 RETROFIT		
	WATTAGE	15 15W	20 20W	40 40W
	BEZEL TYPE	A Adjustable Bezel	F¹ Fixed Cut-off Bezel	W² Wallwash Bezel
	CCT/CRI	278 2700K/CRI 85 309 3000K/CRI 93 408 4000K/CRI 85	279 2700K/CRI 93 358 3500K/CRI 85 409 4000K/CRI 93	308 3000K/CRI 85 359 3500K/CRI 93
	VOLTAGE	120 120V	277 277V	
	DIMMING	NOD Non-Dimming DMXP DMX dims to 0.1% (Phoenix Connector)	SPV Superior 0-10V dims to 1%, dims to dark DMXR DMX dims to 0.1% (RJ45 Sockets)	TRC ³ Line-voltage phase control, dims to 1% DALI DALI dims to 1%
	TRIM TYPE	R Round SF ⁴ Square Flangeless	S Square	RF ⁴ Round Flangeless
	TRIM FINISH	BLK Matte Black	WHT Matte White	
	BEZEL FINISH	BLK Matte Black	WHT Matte White	SLV Matte Silver
	BEAM ANGLE	20 20°	40 40°	50 50°
	ACCESSORIES	NO No Accessories	HC ^{5,6} Hex Cell Louver	

¹ Fixed Cut-off Bezel is not compatible with 40W and HC options

² Wallwash bezel are always silver in color.

³ Option is only compatible with 120V

⁴ Flangeless trims are always white in color.

⁵ Please factor in change in lumen output of -25% with HC

⁶ Option is not compatible with 40W option

REVOLUTIONARY ADJUSTABLE



TECHNICAL DETAILS

Electrical

- · 1,040 lm (15W), 1,540 lm (20W), 3,080 lm (40W)
- · Power Input: 120V or 277V
- · Operating Temperature: 14°F~104°F

LED Features

- · Color Temperature: 2700K, 3000K, 3500K, 4000K
- · CRI 85, CRI 93
- · Long lasting LED luminaire tested under TM21 lumen maintenance L70 @ 100,000 Hrs

Optics

- · Precision molded high transmittance clear glass
- · Beam Angle: 20°, 40°, 50°

Advanced Dimming

- Proprietary VX Driver™ is incorporated to all dimming options for video flicker-free lighting
- · Superior 0-10V: dims to 1%, dims to dark
- TRC: Line-voltage phase control: Dims to 1% (120V only)
- DMX: High resolution dims to 0.1% (Supports ANSI E1.20 RDM protocol)
- · DALI: Logarithmic dims to 1%

Housing

- · Aperture: Ø3.7"
- · Height: 5"
- · Weight: 1.96 lbs
- · Ceiling Cutout: 4"
- · Maximum Ceiling Thickness: 1"
- · Material: High Pressure Die-Cast Aluminum, Glass, Aluminum Reflector
- · Non-IC Rated, insulation must be kept >0.5ft from housing.
- · Light engine, optics, and driver(s) accessible from below ceiling

Warranty

· 5-year limited warranty

Listing

- · ETL
- · CE
- · FCC
- · JA8 Title 24 Compliant

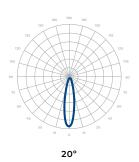
PERFORMANCE SUMMARY*

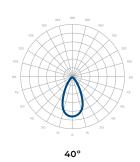
	S	TD (Standard)		
CCT/WATTAGE	2700K	3000K	3500K	4000K
15W	920lm	980lm	1,000lm	1,040lm
20W	1,280lm	1,350lm	1,440lm	1,540lm
40W	2,550lm	2,690lm	2,880lm	3,080lm

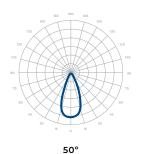
Current Consumption		
WATTAGE / VOLT	120V	277V
15W	0.13A	0.06A
20W	0.17A	0.07A
40W	0.4A	0.15A

PHOTOMETRICS

Below is a typical photometric representation of the Rev Flex 4 fixture. Please download IES files to ensure exact photometric value.







^{*}Beam Angle: 40° * Tolerance ±8%

REV FLEX 4 REVOLUTIONAL DOWNLIGHTS

REVOLUTIONARY ADJUSTABLE

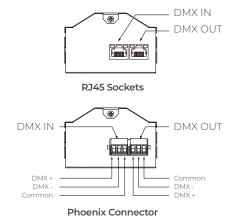


DMX REQUIREMENTS

The REV Flex 4 fixture with DMX is a single channel dmx unit. When placing an order, please indicate DMX address. (The DMX address will be listed on the back of the fixture). Do not connect more than 32 fixtures per DMX daisy chain.

The fixture can be connected with RJ45 Socket or Phoenix Connector. DMX cables are not included; please refer to compatible DMX cabling list for more information. The final fixture on each daisy chain should be terminated by the use of a DMX terminator purchased from a 3rd party or from Meteor.

CONNECTION	RJ45 (CAT5e)
Common	WHITE/BROWN(PIN7) & BROWN (PIN 8)
Signal -	ORANGE (PIN 2)
Signal +	WHITE/ORANGE (PIN 1)
Spare	-
Spare	-



COMPATIBLE DMX CABLING LIST

DMX uses a cable consisting of two twisted pairs plus a shield to carry data. The cable must be specifically impedance matched for the digital DMX signal, meaning that microphone cable or other non-rated cable must not be used to carry DMX. Network cable (Cat5, 5e or 6 cable) may be used to carry DMX in an installation; however special consideration must be given to shielding and termination. Under no circumstances should solid core cable like Cat5 be terminated into a screw down connector.

Meteor recommends the use of Belden 9729 or Belden 9841 for DMX installation. Belden 9729/9841 is a shielded twisted pair cable, which allows for a spare pair for 'out and back' type terminations if needed.

TRIM TYPES









Round Trim

Round Flangeless Trim

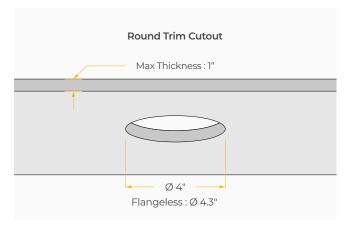
Square Trim

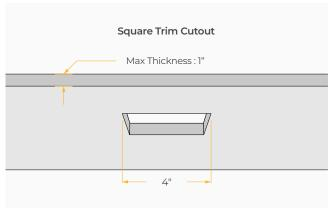
Square Flangeless Trim

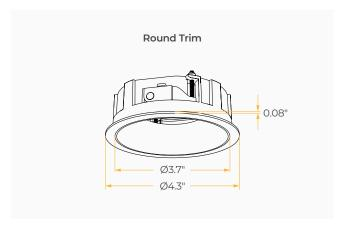
REV FLEX 4 REVOLUTIONARY ADJUSTABLE DOWNLIGHTS

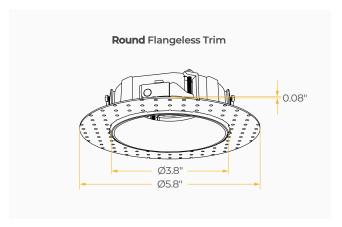


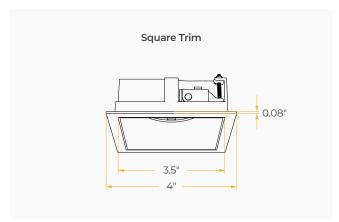
DIMENSIONS

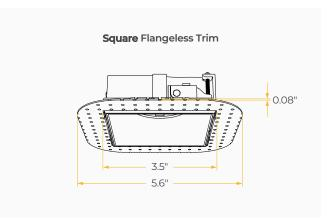














REV FLEX 4 REVOLUTIONARY ADJUSTABLE DOWNLIGHTS



DIMENSIONS

