# REV 8 PRIME

## QUIET CEILING DESIGN HIGH LUMEN RECESSED DOWNLIGHT

#### Housing

Aperture: Ø8.1" | Oversize Trim: 8.46" | Ceiling Cutout: 8.25"

Maximum Ceiling Thickness: 1.5" | Height: 8.6" | Weight: 17.63 / 18.82 lbs

#### Material

Housing: Forged Aluminum Heatsink Reflector: Flow Forming Aluminum

#### **Power Input**

95W,125W,145W,185W, 225W | 120V, 277V

#### **Lumen Output**

16,500 lm (185W), 20,100 lm (225W)

#### Dimming

Superior 0-10V: dims to 1%, dims to dark DMX: High resolution dims to 0.1%

### **Color Quality**

CRI 85+

### Rated Life

> 100,000 Hours (L70)

#### **Finish**





Black

**Color Temperature** 



ColorFlip™ Warm Dim 1900K ↔ 3000K

### Optics







5 Year limited warranty

#### Listing

Warranty







## Precision Engineered For High Performance.


8-inch aperture high lumen recessed downlight utilizing Meteor Lighting's proprietary ColorFlip™ Warm Dim solution, that results in superior efficacy and heat management.

This product is compatible with all existing 0-10V and DMX control systems. Bringing ambient lighting to your spaces.











### SPECIFICATION SHEET / NEW CONSTRUCTION - WARM DIM

REV 8 PRIME QUIET CEILING DESIGN HIGH LUMEN RECESSED DOWNLIGHT



SPECIFIC	ATION						
PROJECT NA	ME		DATE	DATE			
CATALOG #			QUANTI	QUANTITY			
The product con	figurator function on	this page works only with the latest vers	ion of Chrome or Adobe Acrobat	Reader.			
R8PN	MODEL	REV 8 PRIME WITH NEW CONSTRUCTION FRAME					
	WATTAGE	<b>95</b> 95W <b>185</b> 185W	125 125W 225 225W	<b>145</b> 145W			
WDIM	CCT/CRI	<b>WDIM</b> 1900K-3000K					
	VOLTAGE	120 120V	<b>277</b> 277V				
	DIMMING	SPV Superior 0-10V dims to 1%, dims to dark	DMX DMX dims to 0.1% (XLR Sockets)	DMXR DMX dims to 0.1% (RJ45 Sockets)			
	BEAM ANGLE	<b>45</b> 45°	<b>55</b> 55°	WD¹ Wide (With diffuser)			
	FINISH*	BLK Black	WHT White				
		DF <sup>2</sup> Diffuser	SPD³ Surge Protector	SCA810 Sloped Ceiling Adapter 8°-12°			
	ACCESSORIES	SCA815 Sloped Ceiling Adapter 13°-17°	SCA820 Sloped Ceiling Ada 18°-22°	pter SCA825 Sloped Ceiling Adapter 23°- 27°			
		2CPL <sup>4</sup> 2' X 2' X 1" Custom Metal Ceiling Panel					

### C CLEAR FORM

Please factor in change in lumen output with WD -20%

<sup>&</sup>lt;sup>2</sup> Please factor in change in lumen output with diffuser (-20% with WD; -12% with other degrees)

<sup>&</sup>lt;sup>3</sup> Surge protector for up to 10KV. Applicable for unstable mains or facilities using high-power machineries

<sup>4</sup> Option is not compatible with SCA810, CSA815, SCA820, SCA825

<sup>\*</sup> Finish indicates trim only, with standard matte silver reflector

REV 8 PRIME QUIET CEILING DESIGN HIGH LUMEN RECESSED DOWNLIGHT



### **TECHNICAL DETAILS**

#### **Electrical**

- · 20,100 lm (185W)
- · 16,500 lm (225W)
- · Power Input: 120V or 277V
- · Operating Temperature: -13°F~112°F
- · Surge Protection: Built-in is 4KV
- · Power Factor Greater than 0.9

#### **LED Features**

- Warm Dim™ Tunable White 1900K ↔ 3000K
- · CRI 85+
- · Long lasting LED luminaire tested under TM21 lumen maintenance L70 @ 100,000 Hrs

#### Optics

- · Flow Forming Aluminum Reflector
- · Beam Angle: 45°, 55°, Wide (With diffuser)

#### **Advanced Dimming**

- Proprietary VX Driver™ is incorporated to all dimming options for video flicker-free lighting
- · Superior 0-10V: dims to 1%, dims to dark
- · DMX: High resolution dims to 0.1% (Supports ANSI E1.20 RDM protocol)

#### **New Construction Housing**

· Aperture : Ø8.1" · Height: 8.6"

· Weight: 17.63 lbs/18.82 lbs

· Material: Forged Aluminum Heatsink

· Non-IC Rated, insulation must be kept >1ft from housing

· Oversize Trim: 8.46" · Ceiling Cutout: 8.25"

· Maximum Ceiling Thickness: 1.5"

· Tool-less top access allows service from above and below

· Light engine, optics, and driver(s) accessible from below ceilina

\*Note: C-Channel / Mounting Channels / T-Bar Hangers are purchased from a third party

#### Warranty

· 5-year limited warranty

#### Listing

- · ETL Damp Location Listed
- · CF

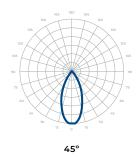
### **PERFORMANCE SUMMARY\***

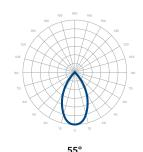
Warm Dim	1900K	4				3000K
DMX CCT Signal (%)	7%	20%	40%	60%	80%	100%
<b>0-10V</b> CCT Voltage	0.7	2	4	6	8	10
185W	400lm	1,810lm	5,430lm	10,250lm	15,480lm	20,100lm
225W	330m	1,485lm	4,455lm	8,415lm	12,705lm	16,500lm

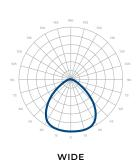
<sup>\*</sup>Beam Angle: 45° \* Tolerance ±8%

### **PHOTOMETRICS**

Below is a typical photometric representation of the Rev 8 Prime fixture. Please download IES files to ensure exact photometric value.







### SPECIFICATION SHEET / NEW CONSTRUCTION - WARM DIM QUIET CEILING DESIGN REV 8 PRIME QUIET CEILING DESIGN HIGH LUMEN RECESSED DOWNLIGHT

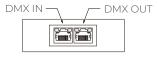


### **DMX REQUIREMENTS**

The Rev 8 fixture with DMX is a single channel dmx unit that dims both intensity and color temperature between 1900K <-> 3000K. When placing an order, please indicate DMX address. (The DMX address will be listed on the back of the fixture). Do not connect more than 32 fixtures per DMX daisy chain.

The fixture can be connected with RJ45 or XLR sockets. DMX cables are not included; please refer to compatible DMX cabling list for more information. The final fixture on each daisy chain should be terminated by the use of a DMX terminator purchased from a 3rd party or from Meteor.

CONNECTION	RJ45 (CAT5e)	5-PIN XLR
Common	WHITE/BROWN(PIN7) & BROWN (PIN 8)	PIN 1
Signal -	ORANGE (PIN 2)	PIN 2
Signal +	WHITE/ORANGE (PIN 1)	PIN 3
Spare	-	PIN 4
Spare	-	PIN 5



**RJ45 Sockets** 





**XLR Sockets** 

### COMPATIBLE DMX CABLING LIST

DMX uses a cable consisting of two twisted pairs plus a shield to carry data. The cable must be specifically impedance matched for the digital DMX signal, meaning that microphone cable or other non-rated cable must not be used to carry DMX. Network cable (Cat5, 5e or 6 cable) may be used to carry DMX in an installation; however special consideration must be given to shielding and termination. Under no circumstances should solid core cable like Cat5 be terminated into a screw down connector.

 $Meteor\ recommends\ the\ use\ of\ Belden\ 9729\ or\ Belden\ 9841\ for\ DMX\ installation.\ Belden\ 9729/9841\ is\ a\ two\ pair\ cable,\ which\ allows\ for\ a$ spare pair for 'out and back' type terminations if needed.

REV 8 PRIME QUIET CEILING DESIGN HIGH LUMEN RECESSED DOWNLIGHT



### **DIMENSIONS**

