

AESTHETIC MICROCYLINDER SMALL BEYOND COMPARE

Housing

Diameter: Ø1.2", Ø1.8" | Height: 12" | Weight: 1.3 lbs

Housing: Extruded Aluminum Lens: TIR Acrylic Lens

Power Input

6W, 10W | 120-277V

Lumen Output

510 lm (6W) 1,050 lm (10W)

Dimming

Superior 0-10V: dims to 1%, dims to dark

Color Quality

CRI 85, CRI 93 | UGR ≤ 19

Rated Life

> 60,000 Hours (L70)

Finish





Black

White

Color Temperature









Optics











Mounting







Stem Mount

Cord

Warranty

5 Year limited warranty

Listing









One Microcylinder Family To Rule Them All

The Dot 1 are micro cylinders with a delivered lumen package of up to 1,050 lm. Available in black and white finishes, a variety of mounting options, and decorative accessories.

Two years on from the introduction of the Dot series, we have now expanded the line to include even smaller apertures and greater optical, and design accessories. Offering optimal balance between diminutive design and high performance.







SPECIFICATION SHEET





SPECIFIC	AIION				
PROJECT NAME			DATE	DATE	
CATALOG #			QUANTITY		
DT1	MODEL	DOT 1			
	WATTAGE	6 6W (Ø1.2" Aperture)	10 10W (Ø1.8" Aperture)		
	1	278 2700K/CRI 85	308 3000K/CRI 85	358 3500K/CRI 85	
	CCT/CRI	279 2700K/CRI 93	309 3000K/CRI 93	359 3500K/CRI 93	
	J	408 4000K/CRI 85			
UNV	VOLTAGE	UNV 120 – 277V			
SPV	DIMMING	SPV Superior 0-10V dims to 1%, dims to dark			
]	15¹ 15°	25 25°	30 ² 30°	
BEAM ANGLE		40 40°	55 55°		
	FINISH	BLK Black	WHT White		
	MOUNTING	ST2 Stem Mount 2ft SUM Surface Mount	ST4 Stem Mount 4ft	CM10 Cord Mount 10ft	
	ACCESSORIES	NO No Accessories FA2L ^{3,5} Frosted Acrylic Lens 2" CA4L ^{3,5} Clear Acrylic Lens 4"	HC ^{3,5} Hex Cell Louver FA4L ^{3,5} Frosted Acrylic Lens 4" FCS Field Cut Stem Adapter K	· ·	

¹ Option is only compatible with 10W

² Option is only compatible with 6W

³ Please factor in change in lumen output of -40%

⁴ Please factor in change in lumen output of -30%

⁵ Only one accessory can be chosen





TECHNICAL DETAILS

Electrical

- · 510 lm (6W)
- · 1,050 lm (10W)
- · Power Input: Universal (120-277V)
- · Operating Temperature: 14°F~95°F
- · Surge Protection: Built-in is 2.5KV
- · Remote driver on all product configurations
- \cdot Please contact factory for integral driver option

LED Features

- · Color Temperature: 2700K, 3000K, 3500K, 4000K
- · CRI 85, CRI 93
- UGR ≤ 19
- Long lasting LED luminaire tested under TM21 lumen maintenance L70 @ 60,000 Hrs

Optics

- · TIR Acrylic Lens
- · Beam Angle: 15°, 25°, 30°, 40°, 55°

Advanced Dimming

- Proprietary VX Driver $^{\rm TM}$ is incorporated to all dimming options for video flicker-free lighting
- · Superior 0-10V: dims to 1%, dims to dark

Housing

- · Diameter: Ø1.2", Ø1.8"
- · Height: 12"
- · Material: Extruded Aluminum
- · Weight: 1.3 lbs

Mounting

- · Stem Mount 2ft or 4ft
- · Cord Mount 10ft
- · Surface Mount

Warranty

· 5-year limited warranty

Listing

- \cdot ETL Damp Location Listed
- · CE
- · FCC
- · JA8 Title 24 Compliant

PERFORMANCE SUMMARY*

STD (Standard)						
CCT/WATTAGE	2700K	3000K	3500K	4000K		
6W	470lm	490lm	500lm	510lm		
10W	960lm	1,010lm	1,040lm	1,050lm		

*Beam Angle: 55°	* Tolerance ±8%
------------------	-----------------

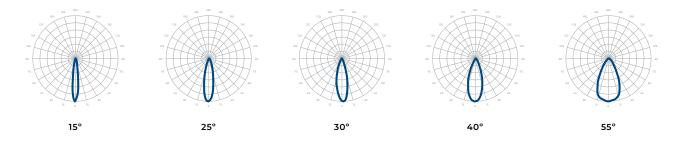
Current Consumption						
WATTAGE / VOLT	120V	277V				
6W	0.06A	0.03A				
10W	0.09A	0.04A				



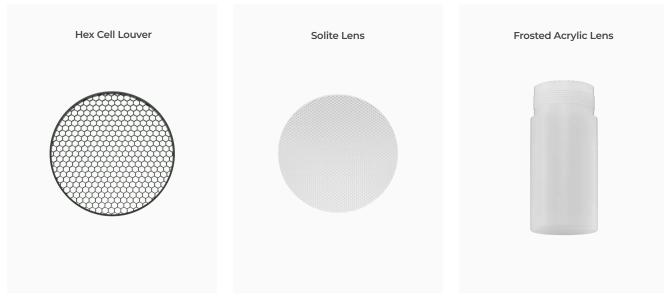


PHOTOMETRICS

Below is a typical photometric representation of the Dot1 fixture. Please download IES files to ensure exact photometric value.



ACCESSORIES

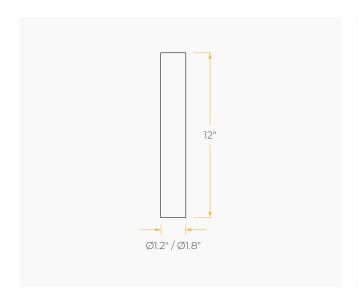


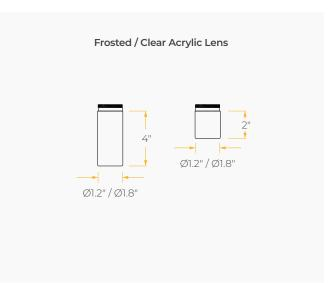


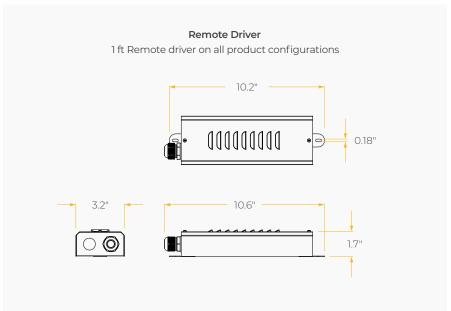




DIMENSIONS











MOUNTING OPTIONS*

*Juntion Box not included

