# ATRIA 6

#### Housing

Diameter : Ø6.4" | Height : 15" | Weight : 19.8 lbs

#### Material

Housing: High Pressure Die-Cast Aluminum Optics: Aluminum Reflector

#### **Power Input**

40W, 60W, 80W, 100W | 120-277V

#### Lumen Output

3,895 lm (40W), 6,180 lm (60W), 7,845 lm (80W), 9,250 lm (100W)

#### Dimming

Standard 0-10V: Dims to 10% Superior 0-10V: Dim to 1% DMX: High resolution dims to 0.1% TRC: Linear line-voltage phase control, dims to 1% LDE1: Hi-Lume 1% EcoSystem DALI: Dims to 10%

| <b>Color Quality</b><br>CRI 85, CRI 93 |       | <b>Rated Life</b><br>> 100,000 Hours (L70) |       |       |       |  |  |
|--|-------|--|-------|-------|-------|--|--|
| Finish                                 |       | Color Temperature                          |       |       |       |  |  |
|  |       |  |       |       |       |  |  |
| Black                                  | White | 2700K                                      | 3000K | 3500K | 4000K |  |  |
| Optics                                 |       |  |       |       |       |  |  |
|  |       |  |       |       |       |  |  |
| 40°                                    | 60°   | Wide                                       |       |       |       |  |  |

#### Mounting



#### Warranty

5 Year limited warranty

**METEP** 

Listing







The Atria 6 is a high-performing cylinder for mixed applications. The cylinder is compatible with our Archi-Color™ color-changing technologies, as well as being wet location rated. Specified in convention centers, performance venues, and high ceiling spaces that need a quiet design but a lot of light.



# meteor-lighting.com

# **SPECIFICATION SHEET / STANDARD**

ATRIA 6 POWERFUL HIGH LUMEN CYLINDER



# SPECIFICATION

| PROJECT NAME | DATE     |
|--------------|----------|
|              |          |
| CATALOG #    | QUANTITY |
|              |          |

The product configurator function on this page works only with the latest version of Chrome or Adobe Acrobat Reader.

| AS6     | MODEL       | ATRIA 6  |  |  |
|---------|-------------|--|--|--|
|         | WATTAGE     | 40 40W<br>100 100W   | 60 60W   | <b>80</b> 80W  |
|         | CCT/CRI     | <ul> <li>278 2700K / CRI 85</li> <li>309 3000K / CRI 93</li> <li>408 4000K / CRI 85</li> </ul>   | <ul><li>279 2700K / CRI 93</li><li>358 3500K / CRI 85</li></ul>  | <b>308</b> 3000K/CRI 85<br><b>359</b> 3500K/CRI 93   |
| UNV     | VOLTAGE     | <b>UNV</b> 120 – 277V  |  |  |
|         |             | STV Standard 0-10V dims to 10%   | SPV Superior 0-10V dims to 1%  | DMX DMX dims to 0.1%<br>(XLR Sockets)  |
| DIMMING |             | <ul> <li>DMXR DMX dims to 0.1%<br/>(RJ45 Sockets)</li> <li>LDE1<sup>2</sup> Hi-Lume 1% EcoSystem<br/>LED Driver with Soft-on,<br/>Fade-to-Black</li> </ul>   | <ul><li>DMXP DMX dims to 0.1%<br/>(Phoenix Connector)</li><li>DALI DALI dims to 10%</li></ul>  | TRC <sup>1</sup> Linear line-voltage phase control, dims to 1%   |
|         | BEAM ANGLE  | <b>40</b> 40°  | <b>60</b> 60°  | <b>WD</b> <sup>3</sup> Wide  |
|         | FINISH      | BLK Black  | WHT White  |  |
|         | RIM FINISH  | STD Standard Trim  | GLR Glowing Ring   |  |
|         | MOUNTING    | SUM Surface Mount<br>AD10 Adjustable Cable 10ft<br>WLM <sup>4</sup> Wall Mount   | ST2 Stem 2ft<br>SAD10 Sloped Adjustable<br>Cable 10ft  | ST4 Stem 4ft<br>YKM Yoke Mount   |
|         | ACCESSORIES | <ul> <li>SPD<sup>5</sup> Surge Protector</li> <li>CB<sup>7</sup> Cross Baffle</li> <li>AWN<sup>9,11</sup> Lutron Athena Wireless<br/>Node Standalone Module</li> <li>NXC<sup>10,11</sup> NX Radio Module Canopy</li> </ul> | <b>EMP</b> Remote Emergency Pack<br><b>CT</b> <sup>®</sup> Conduit Mount<br><b>AWNC<sup>9,11</sup></b> Lutron Athena Wireless<br>Node Canopy | DF <sup>6</sup> Diffuser<br>FCS Field Cut Stem Adapter Kit<br>NX <sup>10,11</sup> NX Radio Module<br>Standalone Module |

() CLEAR FORM

<sup>1</sup> Option is only compatible with 120V and not compatible with 100W

<sup>2</sup> Option is not compatible with 100W

- <sup>3</sup> Please factor in change in lumen output of -20% with WD
- <sup>4</sup> Wall Mount DMX wiring is through 3 DMX Positive / Negative / Common wires
- <sup>5</sup> Surge protector for up to 10KV. Applicable for unstable mains or facilities using high power machineries
- <sup>6</sup> Please factor in change in lumen output with DF(-20% with WD; -12% with other degrees)
- <sup>7</sup> Please factor in change in lumen output with CB -30%, and CB is not compatible with TRC, LDE1
- <sup>8</sup> CT only compatible with ST and AD mounting types
- <sup>9</sup> Option is only compatible with STV, SPV, DALI
- <sup>10</sup> Option is only compatible with STV, SPV

<sup>11</sup> Option is not compatible with SUM, WLM, YKM

meteor-lighting.com 1860 S Carlos Ave, Ontario, California 91761 E: tech@meteor-lighting.com T: 213-255-2060

Meteor Lighting reserves the right to make changes to this product for design and development improvements at any time without prior notice, and such modification shall be effective immediately. @Meteor Illumination Technologies, Inc.

# ATRIA 6 POWERFUL HIGH LUMEN CYLINDER

# **TECHNICAL DETAILS**

#### Electrical

- 3,895 lm (40W)
- 6,180 lm (60W)
- 7,845 lm (80W)
- 9,250 lm (100W)
- Power Input: Universal (120-277V)
- Operating Temperature: -13°F~112°F
- Surge Protection: Built-in is 4KV
- Emergency Pack with Mounting Plate: Bodine BSL20B2UEK55C1I1

#### LED Features

- Color Temperature: 2700K, 3000K, 3500K, 4000K
- · CRI 85, CRI93
- Long lasting LED luminaire tested under TM21 lumen maintenance L70 @ 100,000 Hrs
- Lumen Maintenance > 0.90 at 60,000 hours

### Optics

- Aluminum Reflector
- Beam Angle: 40°, 60°, WD

#### Advanced Dimming

- Proprietary VX Driver™ is incorporated to all dimming options for video flicker-free lighting
- Standard 0-10V: Dims to 10%
- Superior 0-10V: Dim to 1%
- DMX: High resolution dims to 0.1% (Supports ANSI E1.20 RDM protocol)
- TRC: Linear line-voltage phase control, dims to 1% (120V only)
- LDE1: Hi-Lume 1% EcoSystem LED Driver with Soft-on,
- Fade-to-Black
- DALI: Dims to 10%

### **PERFORMANCE SUMMARY\***

| Delivered Lumens |                               |         |         |         |  |  |
|------------------|-------------------------------|---------|---------|---------|--|--|
| CCT/WATTAGE      | <b>CCT/WATTAGE</b> 2700K 300C |         | 3500K   | 4000K   |  |  |
| 40W              | 3,470lm                       | 3,640lm | 3,710lm | 3,895lm |  |  |
| 60W              | 5,500lm                       | 5,780lm | 5,890lm | 6,180lm |  |  |
| 80W              | 6,725lm                       | 7,1951m | 7,620m  | 7,8451m |  |  |
| 100W             | 8,210lm                       | 8,900lm | 9,130lm | 9,250lm |  |  |

\*Beam Angle: 60° \* Tolerance ±8%

| Emergency Pack Lumen Output Table |         |         |         |  |  |
|-----------------------------------|---------|---------|---------|--|--|
| сст                               | 2700K   | 3000K   | 4000K   |  |  |
| LUMEN                             | 1,640lm | 1,760lm | 1,890lm |  |  |

#### Housing

- Diameter: Ø6.4"
- Height: 15"
- Material: High Pressure Die-Cast Aluminum

**METE R** 

• Weight: 19.8 lbs

#### Mounting

- Stem 2ft or 4ft; 45° Swivel Canopy Included
- Adjustable Cable 10ft
- Sloped Adjustable Cable 10ft
- Surface Mount
- Yoke Mount
- Wall Mount

#### Warranty

• 5-year limited warranty

#### Listing

- ETL Damp Location Listed
- CE
- FCC
- UKCA

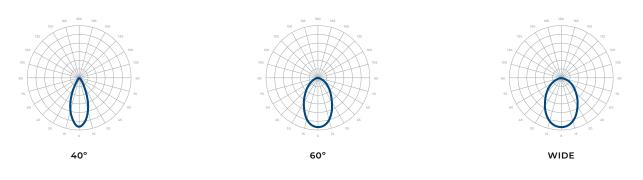
| Current Consumption |       |       |  |  |  |
|---------------------|-------|-------|--|--|--|
| WATTAGE / VOLT      | 120V  | 277V  |  |  |  |
| 40W                 | 0.37A | 0.16A |  |  |  |
| 60W                 | 0.55A | 0.24A |  |  |  |
| 80W                 | 0.73A | 0.32A |  |  |  |
| 100W                | 0.92A | 0.4A  |  |  |  |

meteor-lighting.com 1860 S Carlos Ave, Ontario, California 91761 E: tech@meteor-lighting.com T: 213-255-2060 Meteor Lighting reserves the right to make changes to this product for design and development improvements at any time without prior notice, and such modificati shall be effective immediately. @Meteor Illumination Technologies, Inc.

# **METE**<sup>O</sup>R

# PHOTOMETRICS

Below is a typical photometric representation of the Atria 6 fixture. Please download IES files to ensure exact photometric value.

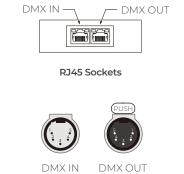


## DMX REQUIREMENTS

The Atria 6 fixture with DMX is a **single channel dmx** unit. When placing an order, please indicate DMX address. (The DMX address will be listed on the back of the fixture). Do not connect more than 32 fixtures per DMX daisy chain.

The fixture can be connected with RJ45 or XLR sockets. DMX cables **are not** included; please refer to compatible DMX cabling list for more information. The final fixture on each daisy chain should be terminated by the use of a DMX terminator purchased from a 3rd party or from Meteor.

| CONNECTION | RJ45 (CAT5e)                      | 5-PIN XLR |
|------------|-----------------------------------|-----------|
| Common     | WHITE/BROWN(PIN7) & BROWN (PIN 8) | PIN 1     |
| Signal -   | ORANGE (PIN 2)                    | PIN 2     |
| Signal +   | WHITE/ORANGE (PIN 1)              | PIN 3     |
| Spare      | -                                 | PIN 4     |
| Spare      | -                                 | PIN 5     |



#### XLR Sockets

# COMPATIBLE DMX CABLING LIST

DMX uses a cable consisting of two twisted pairs plus a shield to carry data. The cable must be specifically impedance matched for the digital DMX signal, meaning that microphone cable or other non-rated cable **must not be used to carry DMX**. Network cable (Cat5, 5e or 6 cable) may be used to carry DMX in an installation; however special consideration must be given to shielding and termination. Under no circumstances should solid core cable like Cat5 be terminated into a screw down connector.

Meteor recommends the use of Belden 9729 for DMX installation. Belden 9729 is a two pair cable, which allows for a spare pair for 'out and back' type terminations if needed.

meteor-lighting.com 1860 S Carlos Ave, Ontario, California 91761 E: tech@meteor-lighting.com T: 213-255-2060 Meteor Lighting reserves the right to make changes to this product for design and development improvements at any time without prior notice, and such modification shall be effective immediately. @Meteor Illumination Technologies, Inc.



# COMPATIBLE LDE1 DIMMER LIST

|                |              |            | LUTRON PART NO. |        |       |       |
|----------------|--------------|------------|-----------------|--------|-------|-------|
| RMJ-ECO32-DV-B | FCJ/FCJS-ECO | QSN-1ECO-S | QSN-2ECO-S      | QSGRJE | QSGRE | QP22C |
| QP24C          | QP26C        | QP28C      | LQSE-2ECO-D     |        |       |       |

## COMPATIBLE TRC DIMMER LIST

| PART NO.         |                   |                  |                  |                 |                     |  |  |
|------------------|-------------------|------------------|------------------|-----------------|---------------------|--|--|
| Lutron S-603PG   | Lutron DVCL-153P  | Lutron DVLV-600P | Lutron TGCL-153P | Lutron S-600P   | Lutron DVELV-303P   |  |  |
| Lutron SELV-300P | Lutron TG-600P    | Lutron DVLV-600P | Lutron LG-600P   | Lutron CT-103P  | Lutron MAELV-600    |  |  |
| Lutron FAELV-500 | Leviton IPI06-1LZ | Leviton 6631-2   | Leviton VPE06    | Leviton 6683-IW | Leviton 6161        |  |  |
| Leviton 6633-P   | Leviton IPE04     | Cooper DLC03P    | Cooper SLC03P    | Cooper DAL06P   | Lightolier ZP260QEW |  |  |

### **RIM FINISH**



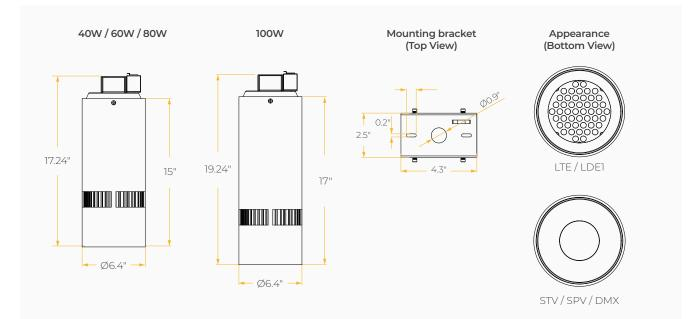
Standard Trim



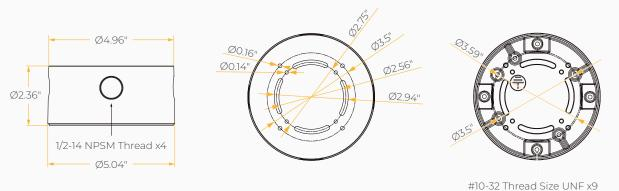
**Glowing Ring** 

**METEOR** 

## DIMENSIONS



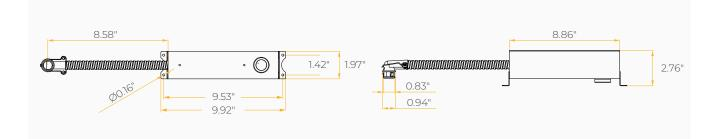
**Remote Emergency Pack** Junction Box (Not Included) Ю • 0000 1.16"  $\overline{m}$ Q C 15.34" Emergency Battery taaaat 1.37" 2.25" F 15" **Conduit Mount** 



meteor-lighting.com 1860 S Carlos Ave, Ontario, California 91761 E: tech@meteor-lighting.com T: 213-255-2060 Meteor Lighting reserves the right to make changes to this product for design and development improvements at any time without prior notice, and such modification shall be effective immediately. ©Meteor Illumination Technologies, Inc.

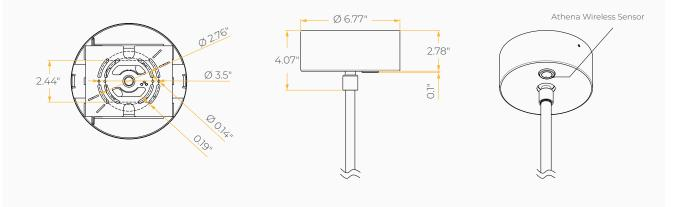
**METEOR** 

# DIMENSIONS

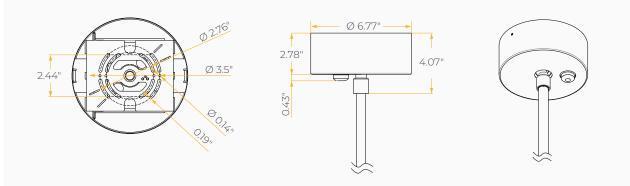


Lutron Athena Wireless Node / NX Radio Standalone Module

Lutron Athena Wireless Node Canopy



NX Radio Node Canopy

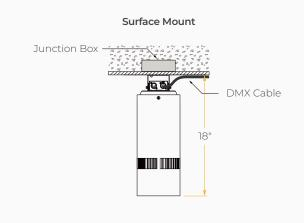


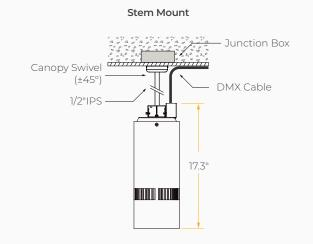
meteor-lighting.com 1860 S Carlos Ave, Ontario, California 91761 E: tech@meteor-lighting.com T: 213-255-2060 Meteor Lighting reserves the right to make changes to this product for design and development improvements at any time without prior notice, and such modification shall be effective immediately. ©Meteor Illumination Technologies, Inc.

# **METEOR**

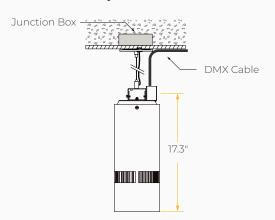
# **MOUNTING OPTIONS<sup>\*</sup>**

\*Juntion Box not included

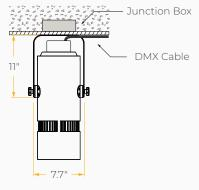




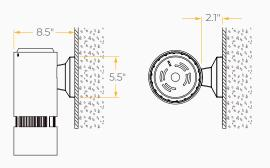




Yoke Mount



#### Wall Mount



meteor-lighting.com 1860 S Carlos Ave, Ontario, California 91761 E: tech@meteor-lighting.com T: 213-255-2060 Meteor Lighting reserves the right to make changes to this product for design and development improvements at any time without prior notice, and such modification shall be effective immediately. @Meteor Illumination Technologies, Inc.