



The REIZEN is an indirect asymmetric luminaire available in sconce or pendant forms, available with our Colorflip $^{\text{TM}}$ W+RGB technology. 50% of the 150W Light Engine is true 3000K and 50% is RGB. This unique approach to RGBW color changing brings a multifaceted option to a variety of architectural high ceiling spaces such as commercial, education, hospitality, municipalities, retail, and sports-recreation areas.



| Quantity | Туре | |
|----------|------|--|
| Project | Note | |

Electrical System

- 150W Light Engine / 3000K=75W, RGB=75W

- Power Input: Universal (120-277V)

- Operating Temperature: -40°F~113°F

- Surge Protection: 4 KV

- Power Factor Greater than 0.9

LED Technology

- White CCT: 3000K

- 85 CRI, 5000K / 75 CRI

- Beam Angle: Asymmetric

- Rated Life > 60,000 Hours (L70)

Advanced Dimming

(Proprietary VX Driver is incorporated to all dimming options for video flicker-free lighting)

 DMX: high resolution dims to 0.1% (Supports ANSI E1.20 RDM protocol)

Housing

- Dimensions & Weight:

- Standard: 13.05"x 9.84"x 4.33" (19.8 lb) - With Visor: 13.05"x 14.77"x 4.33" (22.9 lb)

- Material: Stainless Steel Housing, Aluminum Heat Sink

Mounting

- Wall Mount
- Stem Mount

Warranty

- 5-year limited warranty

Listing

- ETL Wet Location Listed Luminaire
- FCC
- CE





How to Specify:

Ordering Example: RI-308C-UNV-DMXR-ASY-WHT-WLM-GSV

4-5 weeks lead time on over 75% of specifications.

| Model | | Light Source | Voltage | | Dimming | |
|--------|------|---|---------|----------|---------|---------------------------------|
| RI | | | | | | |
| REIZEN | 308C | 150W Light Engine 11,265 Combined Delivered Lumens 3000K / CRI 85 + RGB | UNV | 120-277V | DMXR | DMX dims to 0.1% (RJ45 Sockets) |

| Beam Angle | | Finish | | Mounting | | Accessories | |
|------------|------------|------------|----------------|---|-------------------------------------|----------------------------------|-------------------------------|
| ASY | Asymmetric | BLK WHT | Black White | WLM ST4 ST8 ¹ | Wall Mount Stem 4ft Stem 8 ft | GSV ¹ | Glare Shield Visor |
| | | | | ¹ Includes two 4ft stem connected by an adapter. | | ¹ Please factor in ch | ange in lumen output of -10%. |

Delivered Lumens*

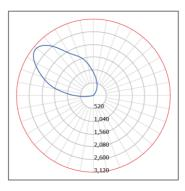
| Light Source | 308C | | | |
|--------------|------------------------|----------|--|--|
| | 150W Light Engine | | | |
| ССТ | Beam Angle: Asymmetric | | | |
| R | 25 W | 310 lm | | |
| G | 25 W | 2,750 lm | | |
| В | 25 W | 205 lm | | |
| w | 75 W | 8,000 lm | | |

^{*}Tolerance±8%

Current Consumption

| Light Source | Wattage | 120V | 277V | |
|--------------|---------|-------|-------|--|
| 308C | 150W | 1.38A | 0.60A | |





308C

Descriptive Information

Total delivered lumens: 11,265 Lumens

Input watts at 120V: 150 W

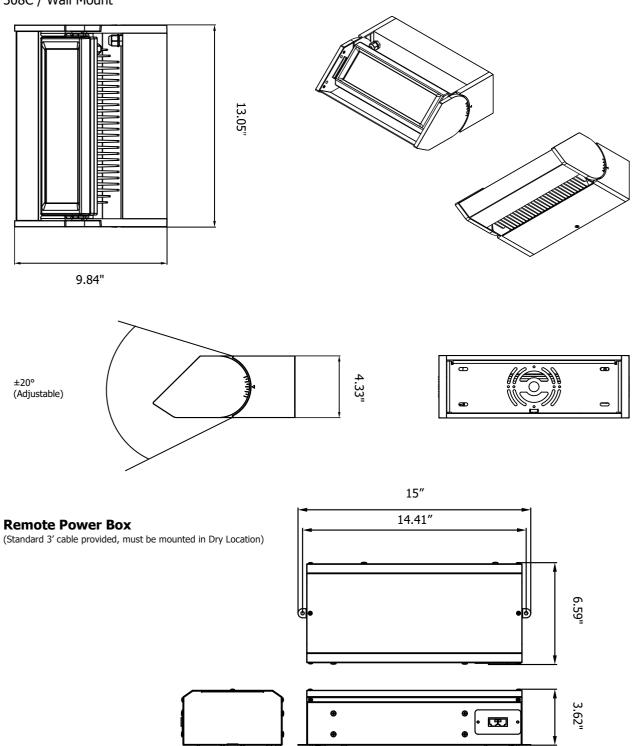
Source: LED

CCT/CRI: 4000K/85CRI



Dimensions

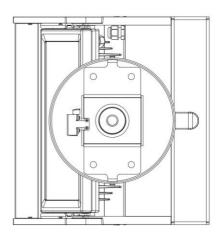
308C / Wall Mount

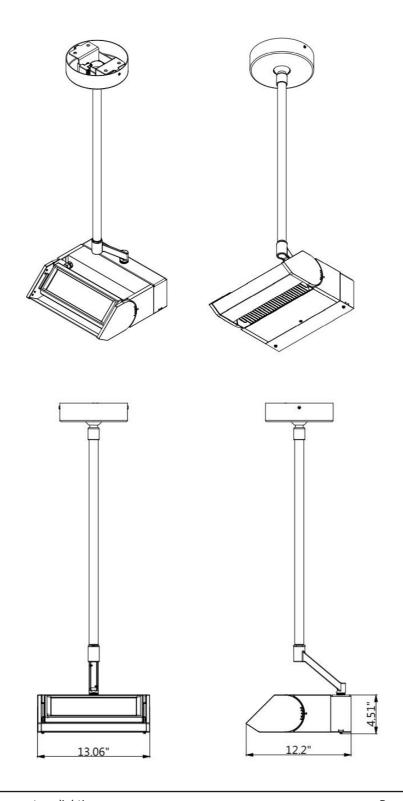




Dimensions

308C / Stem Mount







Accessory

Glare Shield Visor



