



The all new Bolt series. A transformation for greater heights with new technologies, performance and optics. W+RGB Color changing compatible with a combined lumen package of 22,100 lm.



Quantity	Туре	
Projec	Note	

Electrical System

- 22100 lm (260W) W+RGB combined
- Power Input: Universal (120-277V); HVT (347-480V)
- Operating Temperature: -40°F~104°F
- Surge Protection: 4 KV

LED Technology

- White: CCT 3000K
- 85 CRI
- White Beam Angle: 30°, 60° and 100° (with diffuser)
- RGB Beam Angle: 100° (Flood)
- Rated Life > 100,000 Hours (L70)

Advanced Dimming

(Proprietary VX Driver is incorporated to all dimming options for video flicker-free lighting)

- DMX: high resolution dims to 0.1% (Supports ANSI E1.20 RDM protocol)

Housing

- Dimensions: 260W: 7.87" (200mm) x 17.68" (449mm) x 11.68" (297mm)
- Material: Die-Cast Aluminum, Tempered Glass
- Weight: 24.25 lbs (BLT-260)

Mounting

- Bracket

Warranty

- 5-year limited warranty

Listing

- UL Damp Location Listed
- FCC
- CE





How to Specify:

Ordering Example: BLT-260-308C-UNV-DMX-30-BLK-BRK-WG

4-5 weeks lead time on over 75% of specifications.

Model	Wat	tage	(CCT / CRI	Vo	oltage		Dimming
BLT						UNV		
BLT	260	260W	308C	3000K / CRI85+RGB	UNV	120-277V	DMX	DMX dims to 0.1% (XLR Sockets)
Bolt Series							DMXR(RJ45)	DMX dims to 0.1% (RJ45 Sockets)

Beam Angle		Finish		Mounting		Accessories	
30	300	BLK	Black	BRK	Bracket	WG¹	Wire Guard
60	60°	WHT	White			GSB ²	Glare Shield Baffle
\mathbf{WD}^*	100° (with diffuser)					GSV ³	Glare Shield Visor
						DF ⁴	Diffuser
*Please factor in change in lumen output with diffuser -20% with WD.						² Please factor in cha ³ Please factor in cha	inge in lumen output of -14%. inge in lumen output of -40%. inge in lumen output of -25%. inge in lumen output of -20%.



Delivered Lumens

Wattage	260W				
ССТ	Beam Angle: 60°				
R	40 W	650 lm			
G	40 W	4450 lm			
В	40 W	1260 lm			
W	140 W	15740 lm			

Current Consumption

Volt Wattage	120V	277V
260W	2.39A	1.04A

DMX Requirements

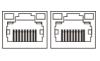
The Bolt fixture with DMX is a FOUR CHANNELS DMX unit.

When placing order, please indicate DMX address. (The DMX address will be listed on the back of the fixture.) The LED fixture provide RJ45 Socket or XLR socket to connect. (DMX cable NOT included.)

The final fixture should be terminated by the use of DMX Terminator (by others).

		DMX Address				
	Fixture	Red Control (ex. X)	Green Control (ex. X+1)	Blue Control (ex. X+2)	White Control (ex. X+3)	
	#1	1	2	3	4	
	#2	5	6	7	8	
ı	#3	9	10	11	12	

RJ45 Sockets



DMX IN DMX OUT





CONNECTION	RJ45 (CAT5e)	5-PIN XLR
Common	WHITE/BROWN(PIN7) & BROWN (PIN 8)	PIN 1
Signal -	ORANGE (PIN 2)	PIN 2
Signal +	WHITE/ORANGE (PIN 1)	PIN 3
Spare	-	PIN 4
Spare	-	PIN 5

Compatible DMX Cabling List

DMX uses a cable consisting of two twisted pairs plus a shield to carry data. The cable must be specifically impedance matched for the digital DMX signal, meaning that microphone cable or other non-rated cable **must not be used to carry DMX**. Network cable (Cat5, 5e or 6 cable) may be used to carry DMX in an installation; however special consideration must be given to shielding and termination. Under no circumstances should solid core cable like Cat5 be terminated into a screw down connector.

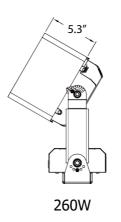
Meteor recommends the use of Belden 9729 for DMX installation. Belden 9729 is a two pair cable, which allows for a spare pair for 'out and back' type terminations if needed. Below is a list of other compatible Belden cables.

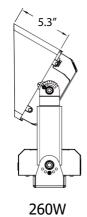



Dimensions 10.6" 260W 3.9" Ø7.87" Ø0.87 7.87" 3.23" 17.68" ***** 11.68"



Accessory







Glare Shield Baffle

Glare Shield Visor

Wire Guard