



The all new Bolt series. A transformation for greater heights with new technologies, performance and optics. Lumen package range of 25,245 lm - 68,340 lm. For project applications such as convention centers, multifunctional spaces, spots facilities, and others.

Quantity	Type	
Projec	Note	

Electrical System

- 36400 lm (280W) 53000 lm (440W) 68340 lm (560W)
- Power Input: Universal (120-277V); HVT (347-480V)
- Operating Temperature: -40°F~104°F
- Surge Protection: 10 KV

Housing

- Dimensions:
 - 280W: 7.87" (200mm) x 17.68" (449mm) x 11.68" (297mm) 440W/560W: 11.68 (297mm) x 19.35 (491mm) x 16.5" (419mm)
- Material: Die-Cast Aluminum, Tempered Glass
- Weight: 24.25 lbs (BLT-280) / 48.5 lbs (BLT-440/560)

Mounting

- Bracket
- Uplight Stem 2 ft / 4 ft
- Downlight Stem 2 ft / 4 ft
- Up/Down Stem 2 ft / 4 ft

Warranty

- 5-year limited warranty

Listing

- ETL Wet Location Listed
- DLC Listed
- FCC
- CE

LED Technology

- 3000K, 4000K, 5000K
- 85 CRI, 75 CRI
- Beam Angle: 15°, 30°, 60° and 100° (with diffuser)
- Rated Life > 100,000 Hours (L70)

Advanced Dimming

(Proprietary VX Driver is incorporated to all dimming options for video flicker-free lighting)

- Standard 1-10V: dims to 10%









Not all Bolt Series are DLC qualified. For all qualified products. Please visit: www.designlights.org/qpl



How to Specify:

Ordering Example: BLT-560-507-UNV-STV-15-BLK-BRK-WG

4-5 weeks lead time on over 75% of specifications.

Model	Wa	ttage	C	CT / CRI	Vo	oltage		Dimming	Ве	am Angle
BLT						UNV				
BLT	280	280W	308	3000K / CRI85	UNV	120-277V	STV	1-10V dims to 10%	15	15°
Bolt Series	440	440W	408	4000K / CRI85	HVT	348-480V			30	30°
	560	560W	507	5000K / CRI75					60	60°
									80	80°
									WD*	100° (with diffuser)
										tor in change in lumen n diffuser -20% with WD.

Finish		Mounting			Accessories		Rating		
BLK WHT	Black White	BRK US2	Bracket Uplight Stem 2 ft	WG ¹ GSB ²	Wire Guard Glare Shield Baffle	OUT¹ NAT²	Outdoor Rating Natatorium Rating		
		US4 DS2	Uplight Stem 4 ft Downlight Stem 2 ft	GSV³ DF⁴	Glare Shield Visor Diffuser				
		DS4 UDS2	Downlight Stem 4 ft Up/Down Stem 2 ft	SLP*	Slipfitter (Black only)				
		UDS4	Up/Down Stem 4 ft						
		NOTE: All	stems are adjustable XX deg	² Please fac ³ Please fac ⁴ Please fac	ctor in change in lumen output of -14%. ctor in change in lumen output of -40%. ctor in change in lumen output of -25%. ctor in change in lumen output of -20%. only compatible with BRK	high UV re long term ² Natatoriu changed t	rating: Coating and wiring will be changed to esistant and corrosion resistant materials for operation in outdoor environments. Im rating: Coating and sealant will be to high corrosion resistant materials to amage from long term exposure to chlorine		

DesignLights Consortium[™] Qualified Luminaires:

DLC QPL Model Number: BLT-560-50K, BLT-150-CCT-UNV, BLT-220-CCT-UNV, BLT-280-CCT-UNV

Not all product variations listed on this page are DLC qualified.

To ensure that a specific model is qualified, visit www.designlights.org/search.



Delivered Lumens

Wattage	280W	440W	560W				
сст	Beam Angle: 15°						
5000K	36400 lm	53000 lm	68340 lm				
4000K	32760 lm	47700 lm	61500 lm				
* 3000 Kan	ce ± 830940 lm	45050 lm	58090 lm				

Current Consumption

Volt Wattage	120V	277V
280W	2.57A	1.11A
440W	4.03A	1.75A
560W	5.13A	2.22A

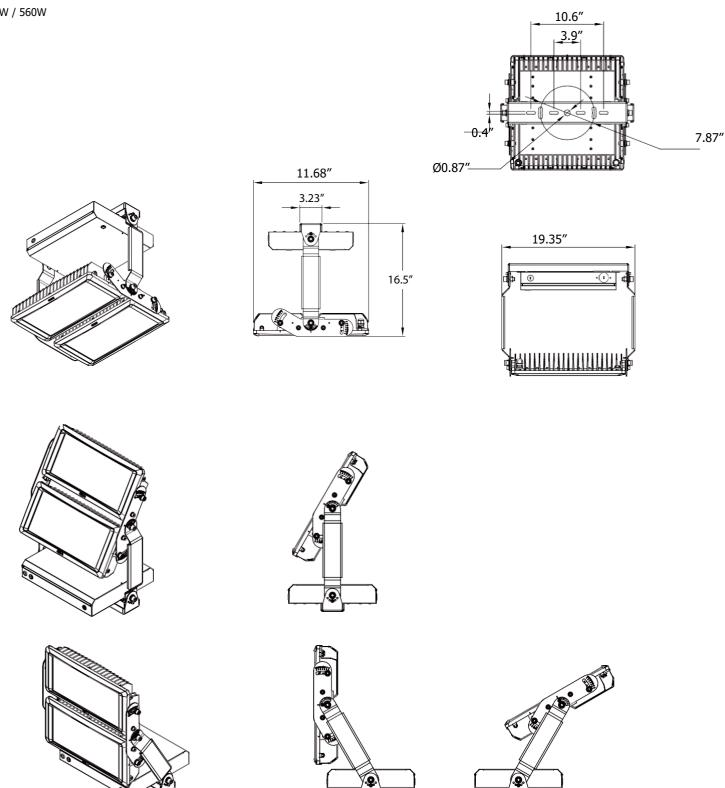


Dimensions 10.6" 280W 3.9" Ø7.87" Ø0.87" 7.87" 3.23" Ö 11.68"



Dimensions

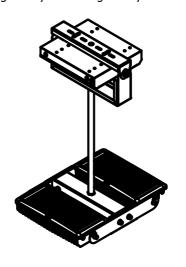
440W / 560W

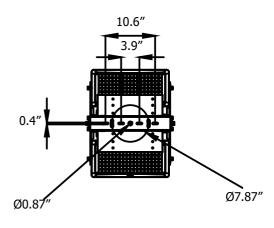


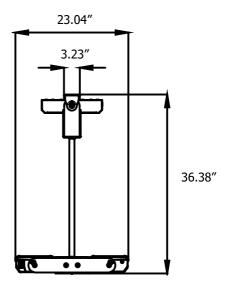


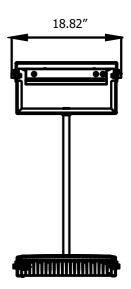
Dimensions

Uplight Only & Downlight Only Stem - 2 ft / 4 ft





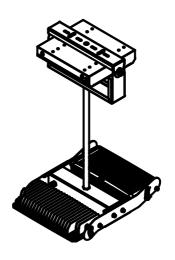


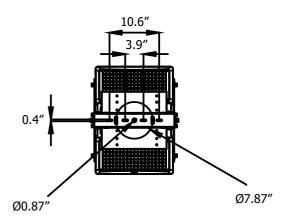


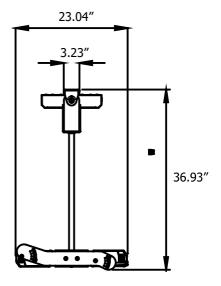


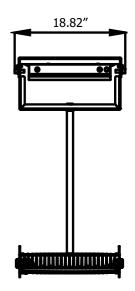
Dimensions

Up/Down Stem - 2 ft / 4 ft











Accessory

Glare Shield Baffle



Wire Guard

