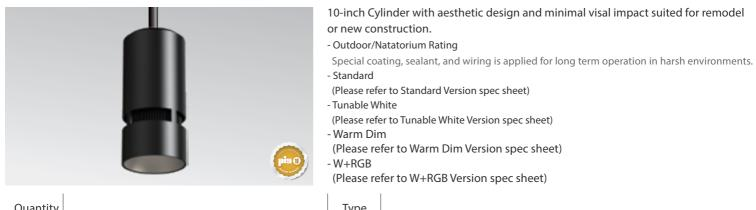
## Advanced High Ceiling Atria 10 - Outdoor/Natatorium

# METE<sup>O</sup>R



Quantity	Туре	
Project	Note	

### **Electrical System**

- 9719lm (80W)
- 12634lm (110W)
- 16451lm (140W)
- 21204lm (180W)
- 24867lm (220W)
- Power Input: Universal (120-277V)
- Operating Temperature: -13°F~112°F
- Surge Protection: 4KV
- Remote Emergency Pack: Bodine
- Power Factor Greater than 0.9BSL20LV
- Power Factor Greater than 0.9

### LED Technology

- 2700K, 3000K, 3500K, 4000K
- 85 CRI, 93 CRI
- Beam Angle: 30°, 45°, 55°, WD
- Rated Life > 60,000 hours (L70)

## Advanced Dimming

(Proprietary VX Driver is incorporated to all dimming options for video flicker-free lighting)

- Standard 0-10V: dims to 10%

## Housing

- Diameter: 9.4" (238mm)
- Height: 20.5" (520mm)
- Material: Aluminum
- Weight: 30 lbs

#### Mounting

- Stem 2ft or 4ft; 45° Swivel Canopy Included
- Adjustable Aircraft Cable 10ft

### Warranty

- 5 years limited warranty.

### Listing

- ETL Wet Location Listed
- DLC Listed
- FCC
- CE



METEOR LIGHTING P: 213.255.2060 F: 213.596.3704 www.meteor-lighting.com

2020 V1.0 | Page 1 of 3

\*METEOR LIGHTING reserves the right to make changes to this product at any time without prior notice and such modification shall be effective immediately.

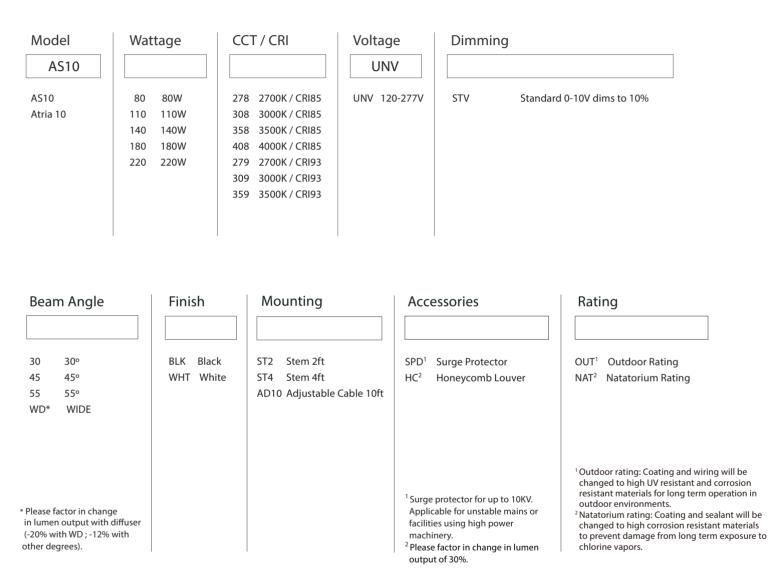
## Advanced High Ceiling Atria 10 - Outdoor/Natatorium

# METE **O**R

How To Specify:

Ordering Example: AS10-220-408-UNV-STV-45-BLK-ST2-OUT

4-5 weeks lead time on over 75% of specifications.



DesignLights Consortium<sup>™</sup> Qualified Luminaires:

DLC QPL Model Number : AS10-220-408

Not all product variations listed on this page are DLC qualified. To ensure that a specific model is qualified, visit www.designlights.org/search.

METEOR LIGHTING P: 213.255.2060 F: 213.596.3704 www.meteor-lighting.com

\*METEOR LIGHTING reserves the right to make changes to this product at any time without prior notice and such modification shall be effective immediately.

## ADVANCED HIGH CEILING Atria 10 - Outdoor/Natatorium

# **METE**<sup>O</sup>R

## **Delivered Lumens\***

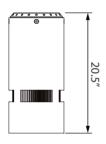
Wattage	80W	110W	140W	180W	220W	
сст		CRI:85 / Beam Angle: 30°				
4000K	9719 lm	12634 lm	16451 lm	21204 lm	24867 lm	
3500K	9380 lm	12190 lm	15880 lm	20646 lm	24212 lm	
3000K	9040 lm	11751 lm	15309 lm	20088 lm	23558 lm	
2700K	8454 lm	10990 lm	14309 lm	18972 lm	22249 lm	

## **Current Consumption**

Volt Wattage	120V	277V
80W	0.73A	0.32A
110W	1.01A	0.44A
140W	1.28A	0.56A
180W	1.65A	0.71A
220W	2.02A	0.87A

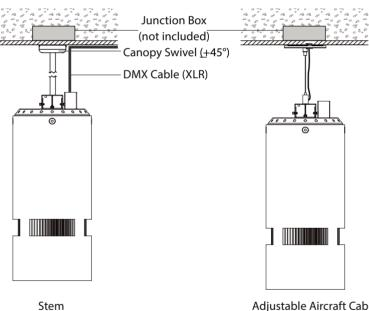
\*Tolerance±8%

## Dimensions





## **Mounting Options**



Adjustable Aircraft Cable



